

吉利這車控股有限公司 GEELYAUTOMOBILE HOLDINGS LIMITED

Corporate Presentation October 2013









GEELY

Geely Automobile In Figures

Year started:	1998
Total workforce:	18,375 (on 30/6/2013)
Manufacturing facilities:	8 car plants in China
Products:	16 major sedan models under 5 platforms
Distribution network:	1,068 dealers in China, 38 sales agents, 490 sales and service outlets in 38 oversea countries
2012 sales volume:	483,483 units (22% 5-year CAGR)
2012 revenues:	US\$4 billion
Market Capitalization:	US\$4.8 billion (at 10 Oct. 2013)

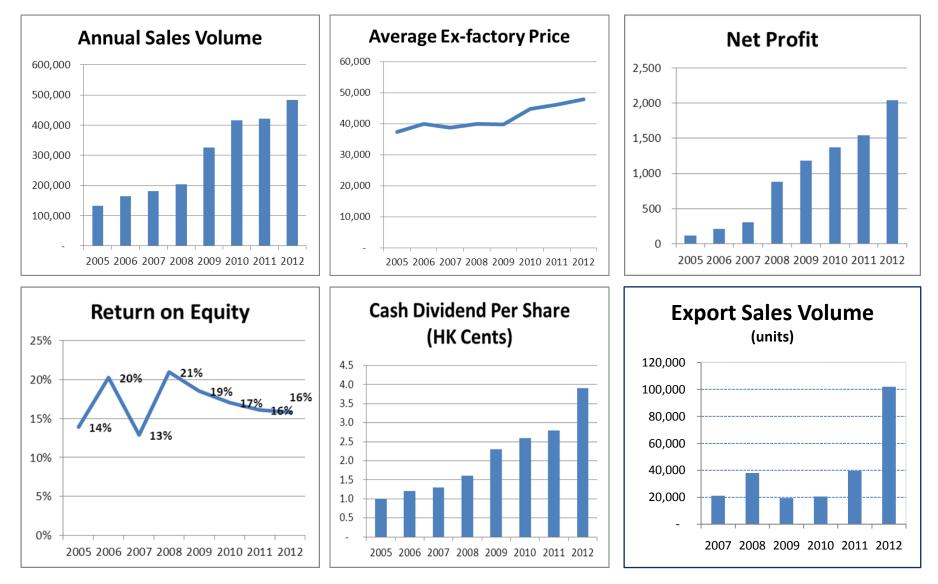


GEELY Strengths

- Management-owned, market-driven
- Cost effective supply chain
- Professional management team
- Abundant intellectual resources
- A vertically integrated operation
- Experience and track-record in China
- Strong cooperative relationship with Volvo Car



GEELY Financial Performance



GEELY Strategies

Products	Platform and modular architecture; Focus on powertrain technology; In-house international design capabilities and philosophy with Chinese inspiration; Joint product architecture with Volvo Car; Partnership to speed up new energy product offerings; Strategic alliances to upgrade component supplies
Services	1,068 dealers in China; 38 exclusive oversea sales agents; An independent servicing franchise chain; Financing and used car trading
Branding	Three product brands tailored to different customer segments in China; Single brand for export markets



1998 - 2007	2007 - 2010	2011 onwards
Market shareFast Growth	Multi-brandPlatform Strategy	GlobalizationSustainable GrowthBrand Management







全球鹰 GLEAGLE

帝豪 EMGRAND

英伦汔车 Englon Automobile

61

GEELY Product Brand

Brand	Models	1H2013 sales vol.	No. of dealers (6/2013)
GLEagle	Geely Panda GX2 Free Cruiser Vision GC7 GX7	94,304	363
Emgrand	EC7 EC7-RV EC8	92,344	337
Englon	Kingkong SC7 SC5-RV SC3 SC6 SX7	78,896	368











Engine size: Dimension: Wheelbase: Maximum output: Retail prices: 1.3L (5M/T) 4267/1680/1440 2434 63Kw/6000rpm (1.3L) RMB40,800-47,800











Engine size: Dimension: Wheelbase: Maximum output: Retail prices: 1.5L (5M/T) 4342/1692/1435 2502 75Kw/5800rpm (1.5L) RMB53,800-60,800







Engine size: Transmissions: Dimension: Wheelbase: Maximum output: Retail prices: 1.8L, 2.0L, 2.4L 5MT, 6AT 4553/1833/1700 2661 119kw/5700rpm (2.4L) RMB92,800-129,800














Engine:

Transmissions: Dimension: Wheelbase: 2.0L diesel 2.4L petrol 6MT, 6AT 4840/1845/1715 2800

GEELY New Products



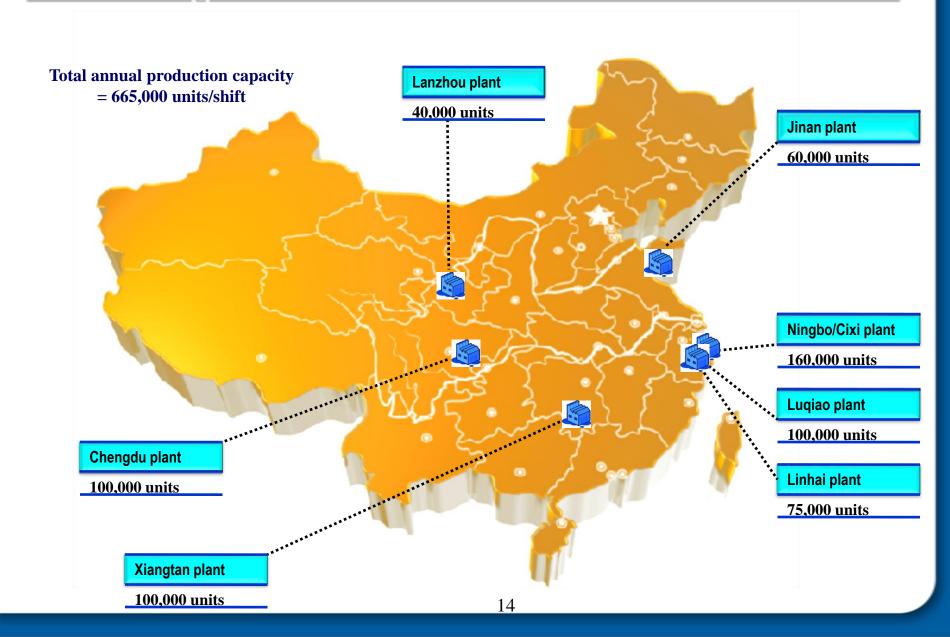








GEELY Production Facilities



6M to June (RMB m)	2013	2012	YoY change
Sales volume (units)	263,544	222,390	+19%
Turnover/Revenue	14,855	11,177	+33%
Gross margin	19.2%	17.4%	+10%
Operating margin ratio*	12.3%	12.8%	-4%
Profit after tax	1,402	1,027	+37%
Attributable profit	1,398	1,020	+37%
Diluted EPS (RMB cents)	16.16	12.49	+29%
	<u>June-2013</u>	<u>Dec-2012</u>	
Shareholders' equity	14,000	12,887	+9%
Net cash**	3,732	1,750	+113%

* Operating margin ratio = (Pre-tax margin before finance costs , share-based payments and results of

associates)/turnover

GEELY

** Net (debt)/cash = all cash /bank deposits - all bank borrowings - convertible bonds

Year	Test	Models	Ratings
2009	C-NCAP	Geely Panda	5 star (45.3 pts)
2010	C-NCAP	Emgrand EC7	5 star (46.8 pts)
2011	Euro-NCAP	Emgrand EC7	4 star
2011	C-NCAP	Emgrand EC8	5 star (49.6 pts)
2012	C-NCAP	GLEagle GX7	5+star (50.3 pts)
2013	C-NCAP	Englon SC515	5 star (55.4 pts)









J.D.Power Asia Pacific 2013 China Sales Satisfaction Index (SSI) Studysm

Brand	Points#	Overall Rank	Sector Rank*
GLEagle	651	12	2
Emgrand	647	15	4
Local Brand Average	599		
Mass Market Average	647		

based on a 1,000-point scale and study of 47 mass market brands in China * ranking amongst Chinese domestic brands in China

Source: J.D.Power Asia Pacific 2012 China Sales Satisfaction Service Index (SSI) StudySM





J.D.Power Asia Pacific 2013 China Customer Service Index (CSI) Studysm

Brand	Points#	Overall Rank	Sector Rank*
Englon	848	9	1
GLEagle	843	11	3
Emgrand	826	20	6
Mass Market Average	811		

based on a 1,000-point scale and study of 71 passenger vehicle brands in China * ranking amongst Chinese domestic brands in China

Source: J.D.Power Asia Pacific 2013 China Customer Service Index (CSI) StudySM



Overall: 375,810 units, +16% YoY Domestic: 295,151 units +17% YoY Exports: 80,659 units +14% YoY





EC7





KingKong





129,572 units +38% YoY

34,542 units -42% YoY

31,923 units +76% YoY

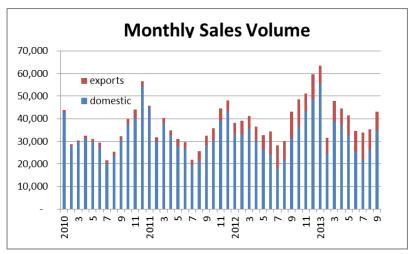


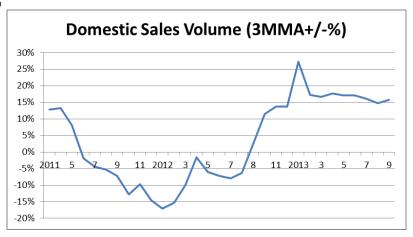
 Significant improvement in competitive advantages in brand image, product and service quality

Outlooks

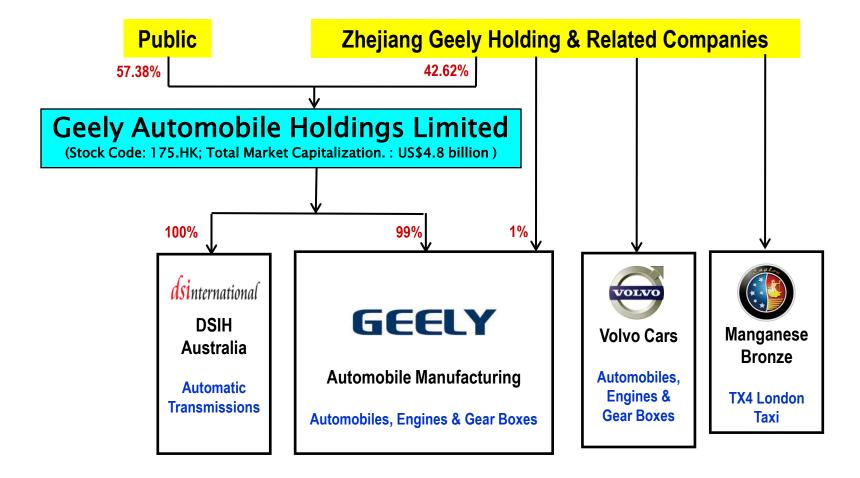
GEEL

- Technology cooperation with Volvo Car should further strengthen the Group's competitiveness
- Other positive drivers in 2H2013: (1) added capacity and thus output for SUVs, (2) more models qualified for government procurements, (3) better cost and penetration in Southern America and Eastern Europe following local production in Uruguay and Belarus.
- Target to grow sales volume by 16% to 560,000 units in 2013





GEELY Corporate Structure







corporate website: www.geelyauto.com.hk

Note: Sources of all data contained in this presentation are from Geely Automobile Holdings, except specified otherwise.

Important Notice:

The information contained herein is meant for presentation purposes only and may not be used and relied upon by any other party. It is not to be taken in substitution for the exercise of judgement. You shall be solely responsible for making your own independent investigation of the merits of the discussions mentioned in this presentation. Geely Automobile Holdings Limited does not make any representations, warranty or guarantee as to the accuracy, completeness or correctness of the contents contained herein. The reproduction and/or dissemination of the contents herein is prohibited without our prior approval. Geely Automobile Holdings Limited and its officers, directors and employees accept no liability whatsoever for any direct or consequential loss howsoever arising from any use of this presentation or further communication given in relation to this presentation or its contents or otherwise arising in connection therewith.